



MVX-ONCO-1: Phase 1, FIH; Final results of the first personalized cell-based immunotherapy using cell encapsulation technology

Migliorini D.¹, Vernet R.², Belkouch M-C.²,Luy P.², Ancrenaz V.¹, Teta P.², Blazek N.¹, Grandjean N.¹, Wasem J.¹, Perez A.³, Grogg J.³ and Nicolas Mach 1-2-3 1 Clinical Research Unit, Fondation Dr. Henri Dubois-Ferriere Dinu Lipatti, Oncology Center, 2 Cell Therapy Lab, Geneva University Hospital, 3 MaxiVAX SA, Geneva, Switzerland Abstract 1058

BACKGROUND

- →Systemic delivery of GM-CSF recruits MSDC and does boost cancer immunity.
- → Local, stable release of GM-CSF over days at the immunization site is one the strongest adjuvants. It induces potent, long-lasting, specific anti-tumor immunity in all murine cancer type tested.
- →Using ECT, we have developed a novel subcutaneous immunization platform combining encapsulated, allogeneic cells releasing GM-CSF and lethally irradiated autologous tumor cells.
- →This novel cell-based immunotherapy combines sustained, stable, standardized, local release of GM-CSF and tumor specific Ags.
- → Can be applied to any tumor type
- → All therapeutic products are processed in GMP conditions.

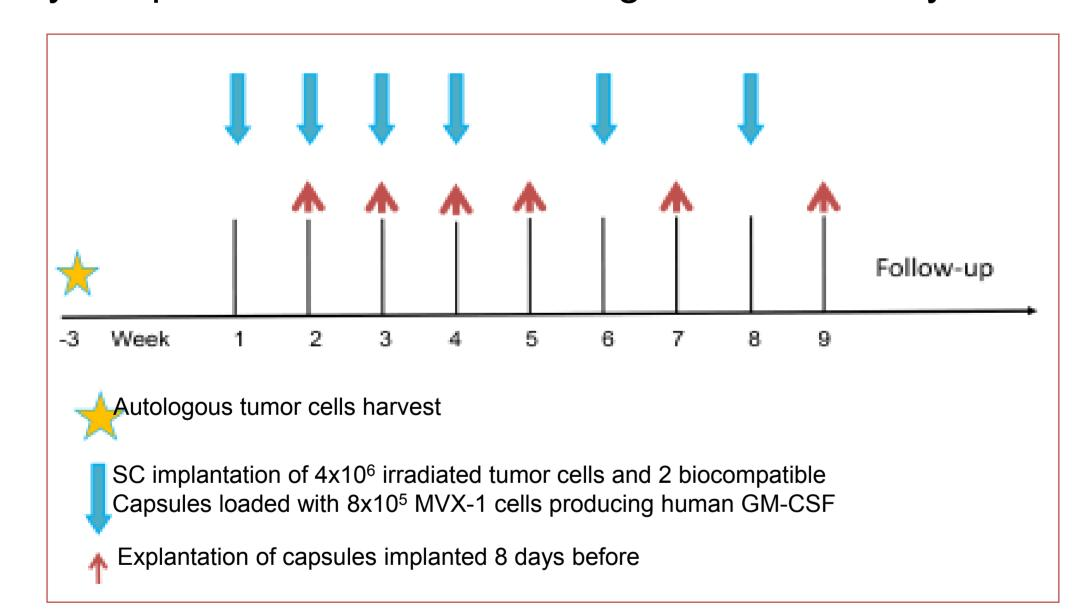
METHODS

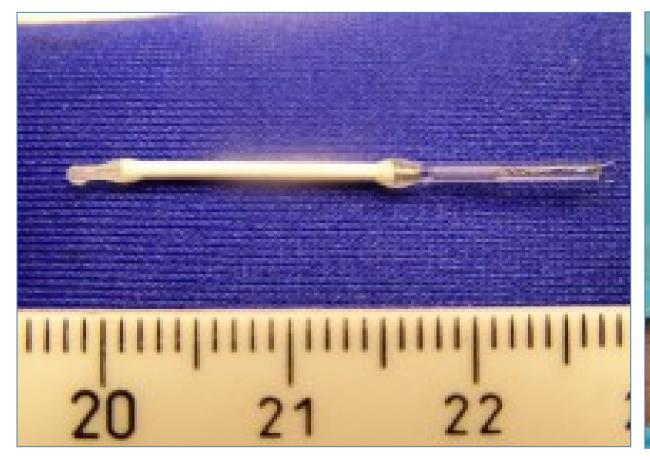
Population: 15 pts with advanced solid malignancies progressing despite standard treatment

Fixed dose, SC implantation of 2 capsules and irradiated tumor cells GM-CSF release >20ng/24hr/capsule

Primary endpoints: Safety / Feasibility

Secondary endpoints: Immunomonitoring / clinical activity





Clinical grade capsule for sc implantation SC implantation of capsules loaded with

allogeneic cells releasing GM-CSF

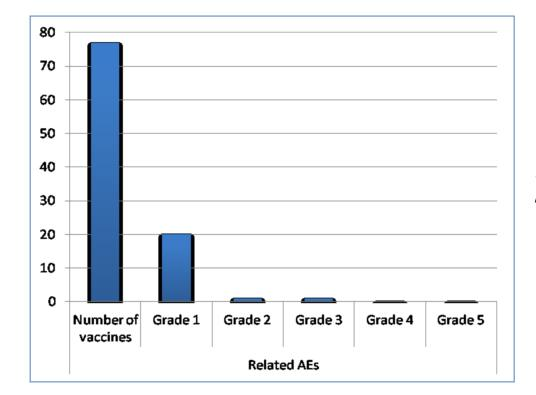
RESULTS 1

Population: Ovary, pancreas, H&N, colon, prostate

Feasibility

Treatment was administered to all 15 pts enrolled: 100% Successful capsules manufacturing & sc implantation:100% GM-CSF release before implantation/after explantation 100% / 99.3%

Safety



No systemic related SAE

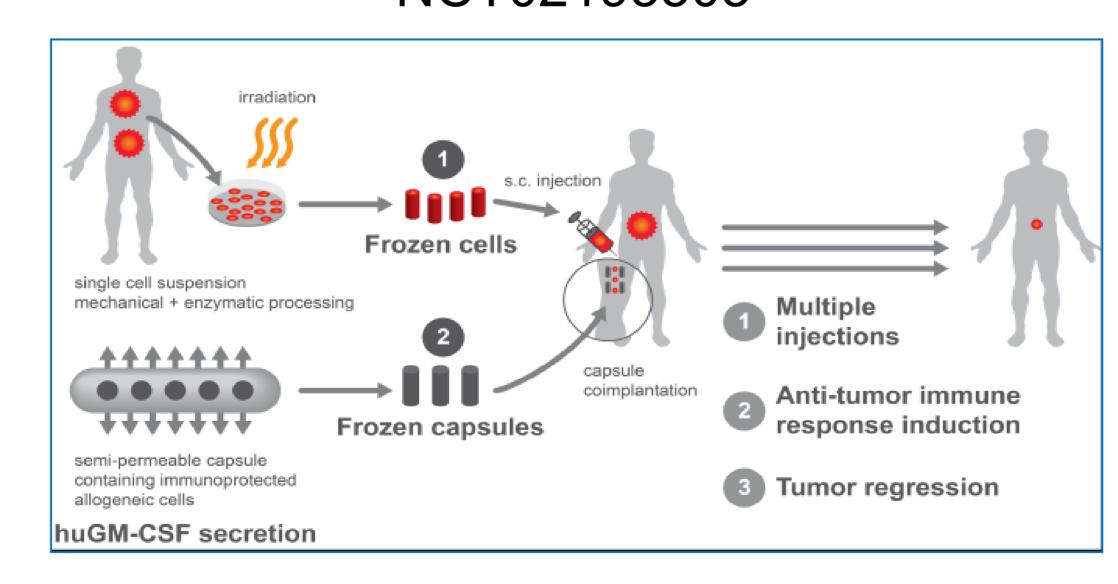
20% G1-2 local skin reaction

Clinical activity

8/15 pts showed interesting clinical findings with 2 PR and 6 SD (53% DCR) including sustained response >12 months Mean OS was 6.9 months ranging from 1.5 to 17.1

TREATMENT SCHEME

NCT02193503

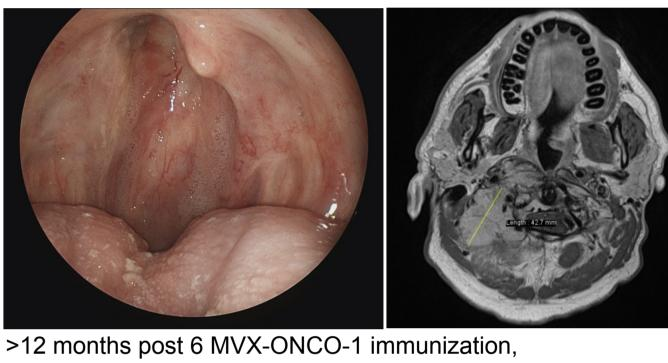


RESULTS 2

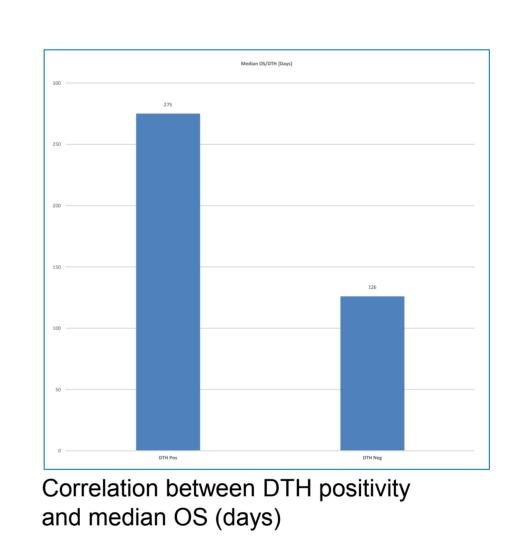


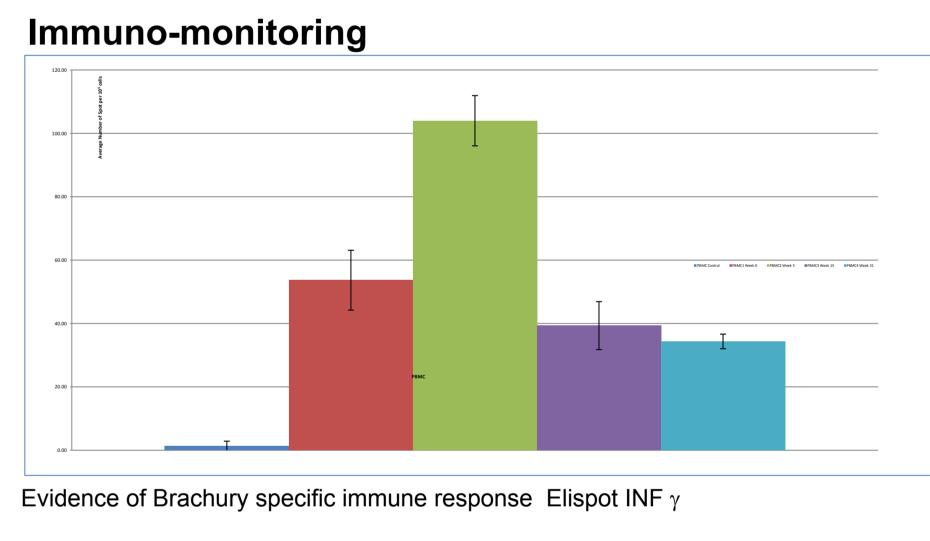
palate, PD after surgery x 3, radiotherapy, Imatinib

Chordoma of base of skull, protruding in



ongoing partial response





CONCLUSIONS

MVX-ONCO-1 is a novel cell-based personalized immunotherapy

Safe with no SUSAR nor systemic SADR reported

Feasible with 100% enrolled pts treated

Easy to perform, sub-cutaneous implantation

Robust encapsulation cell technology

Interesting clinical data with 8/15 DCR in advanced cancers

Phase II study to start Q1 2017 SAKK11/16 (HNSCC)

Rationale for combination immunotherapy



Scan me for later use www.maxivax.ch